

Product Features

- ♦ QSFP+ conforms to the Small Form Factor SFF8436
- ♦ 4-Channel Full-Duplex Active Copper Cable Transceiver
- ♦ Support for multi-gigabit data rates :1.0Gbps 10.3125Gbps (per channel)
- ♦ Maximum aggregate data rate: 41.25Gbps (4 x 10.3125Gbit/s)
- ♦ Copper link length up to 10m (active limiting)
- ♦ High-Density QSFP 38-PIN Connector
- ♦ Power Supply :+3.3V
- ♦ Low crosstalk
- ♦ I2C based two-wire serial interface for EEPROM signature which can be customized
- ♦ Temperature Range: 0~70 °C
- ♦ ROHS Compatible

Applications

- ♦ Local Area Networks (LAN)
 - 10 Gigabit Ethernet
 - 40 Gigabit Ethernet
- ♦ High Performance Computing (HPC)

InfiniBand SDR, DDR, QDR

2.5 ,5 Gigabit PCI-Express Extension

Proprietary Interconnect

♦ Storage Area Networks (SAN)

2, 4, 8, 10 Gigabit Fiber Channel

Fiber Channel over Ethernet

SAS





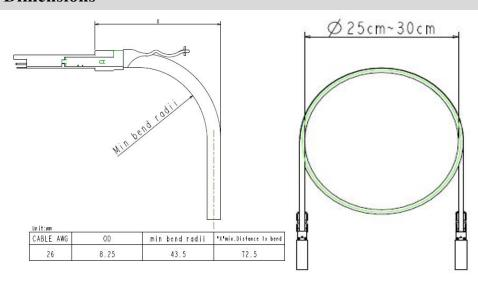


The QSFP+ cable assemblies are high performance, cost effective I/O solutions for LAN,HPC and SAN. The high speed cable assemblies meet and exceed Gigabit Ethernet, InfiniBand and Fiber Channel commercial temperature requirements for performance and reliability. The cables are compliant with InfiniBand Architecture, SFF-8436 specifications and provide connectivity between devices using QSFP ports.

Recommended Operating Conditions

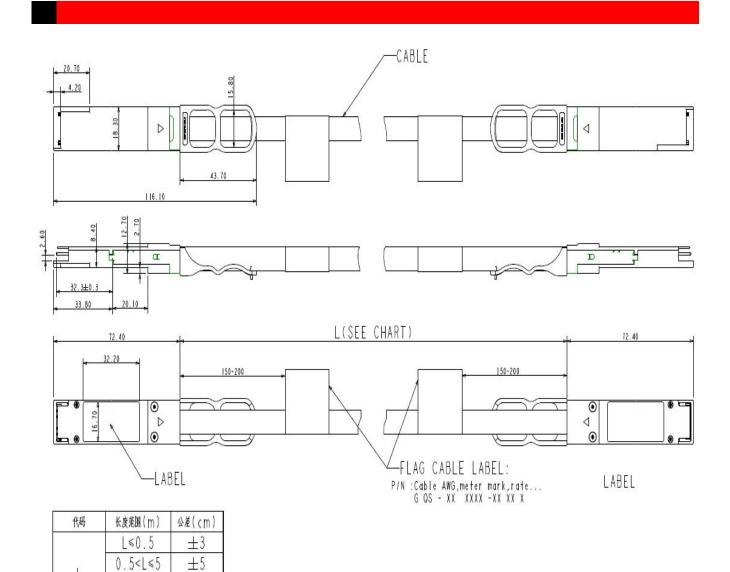
Parameter	Symbol	Min	Typical	Max	Unit
Storage Ambient Temperature		-40		+85	°C
Operating Case Temperature	Tc	0		+70	°C
Power Supply Voltage	V _{CC3}	3.14	3.3	3.47	V
Power Dissipation	PD			2.5	W
Data Rate Per Lane		1		10	Gb/s

Mechanical Dimensions





FH-DA4TxxQQyy 40G DAC Aktive Cable QSFP - QSFP xx M



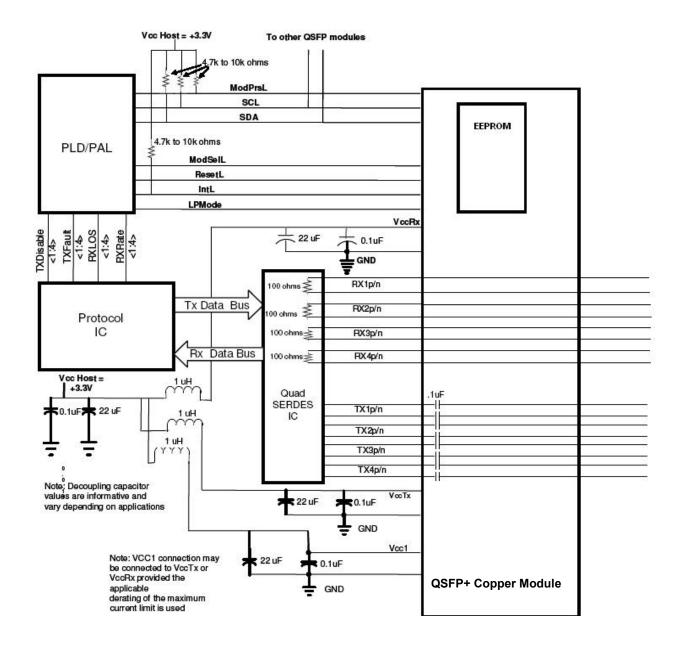
±8

 ± 10

5<L≤20 20<L

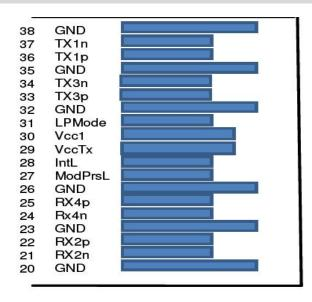


QSFP+ Host Board Schematic for active copper cables

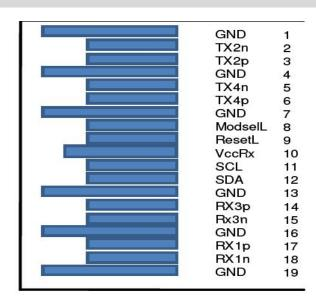








Module Card Edge



Top Side Viewed From Top

Bottom Side Viewed From Bottom

Pin	Logic	Symbol	Name/Description	Notes
1		GND	Ground	1
2	CML-I	Tx2n	Transmitter Inverted Data Input	
3	CML-I	Tx2p	Transmitter Non-Inverted Data Input	
4		GND	Ground	1
5	CML-I	Tx4n	Transmitter Inverted Data Input	
6	CML-I	Tx4p	Transmitter Non-Inverted Data Input	
7		GND	Ground	1
8	LVTTL-I	ModSelL	Module Select	
9	LVTTL-I	ResetL	Module Reset	
10		Vcc Rx	+3.3V Power Supply Receiver	2
11	LVCMOSI/O	SCL	2-wire serial interface clock	
12	LVCMOSI/O	SDA	2-wire serial interface data	
13		GND	Ground	1
14	CML-O	Rx3p	Receiver Non-Inverted Data Output	
15	CML-O	Rx3n	Receiver Inverted Data Output	
16		GND	Ground	1
17	CML-O	Rx1p	Receiver Non-Inverted Data Output	



FH-DA4TxxQQyy 40G DAC Aktive Cable QSFP - QSFP xx M


18	CML-O	Rx1n	Receiver Inverted Data Output		
19		GND	Ground	1	
20		GND	Ground	1	
21	CML-O	Rx2n	Receiver Inverted Data Output		
22	CML-O	Rx2p	Receiver Non-Inverted Data Output		
23		GND	Ground	1	
24	CML-O	Rx4n	Receiver Inverted Data Output		
25	CML-O	Rx4p	Receiver Non-Inverted Data Output		
26		GND	Ground	1	
27	LVTTL-O	ModPrsL	Module Present		
28	LVTTL-O	IntL	Interrupt		
29		Vcc Tx	+3.3V Power supply transmitter	2	
30		Vcc1	+3.3V Power supply	2	
31	LVTTL-I	LPMode	Low Power Mode		
32		GND	Ground	1	
33	CML-I	Tx3p	Transmitter Non-Inverted Data Input		
34	CML-I	Tx3n	Transmitter Inverted Data Input		
35		GND	Ground	1	
36	CML-I	Tx1p	Transmitter Non-Inverted Data Input		
37	CML-I	Tx1n	Transmitter Inverted Data Input		
38		GND	Ground	1	

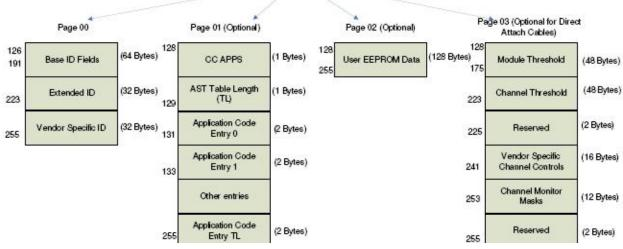
Note 1: GND is the symbol for signal and supply (power) common for the QSFP+ module. All are common within the QSFP+ module and all module voltages are referenced to this potential unless otherwise noted. Connect these directly to the host board signal-common ground plane.

Note 2: Vcc Rx, Vcc1 and Vcc Tx are the receiver and transmitter power supplies and shall be applied concurrently. Requirements defined for the host side of the Host Edge Card Connector are listed in Table 6. Recommended host board power supply filtering is shown in Figure 4. Vcc Rx Vcc1 and Vcc Tx may be internally connected within the QSFP+ Module module in any combination. The connector pins are each rated for a maximum current of 500 mA.



QSFP+ Memory Map







FH-DA4TxxQQyy 40G DAC Aktive Cable QSFP - QSFP xx M

For More Information

FANG HANG TECH LIMITED

908 room, Jingyuan Building, 28 Bulong Rd, Longgang District, Shenzhen China

Tel: +86-755-89584520 Fax: +86-755-89584520

sales@fanghangtech.com

www.fanghangtech.com